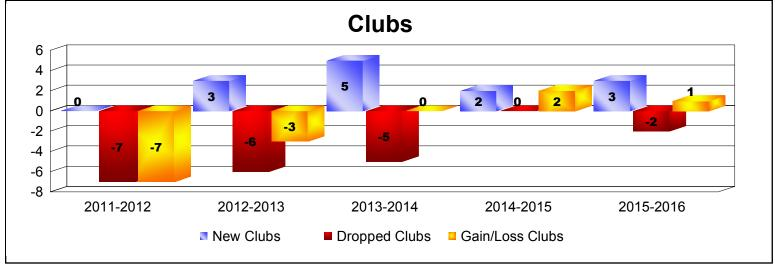
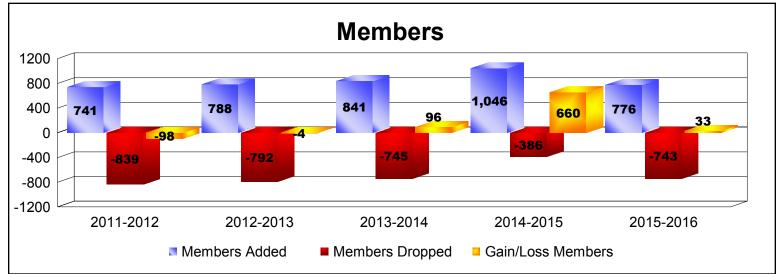
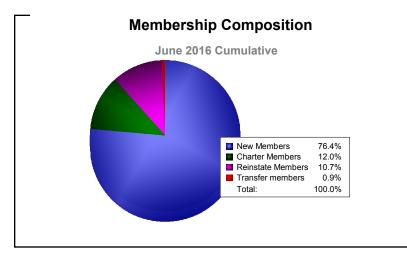
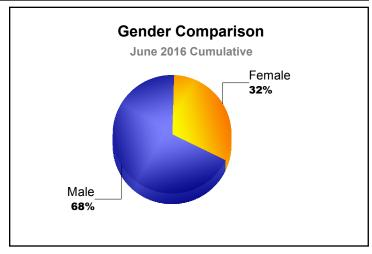
District 323 B As of June 2016 Cumulative

Year	New Clubs	Dropped Clubs	Gain/ Loss Clubs	New Members	Charter Members	Reinstate Members	Transfer Members	Total Member Added	Total Members Dropped	Gain/ Loss Members
2011-2012	0	-7	-7	694	0	38	9	741	-839	-98
2012-2013	3	-6	-3	622	69	91	6	788	-792	-4
2013-2014	5	-5	0	625	164	46	6	841	-745	96
2014-2015	2	0	2	923	62	54	7	1046	-386	660
2015-2016	3	-2	1	593	93	83	7	776	-743	33
Average	3	-4	-1	691	78	62	7	838	-701	137









MBR0065 Page 1 of 1 9/15/2016 10:43:32AM